A Publication of Communication Channels, Inc.

NOVEMBER 1984

e astomerics

Vulcanization: In Theory and Practice

Theory & Practice Of Vulcanization

DANIEL L. HERTZ, JR. SEALS EASTERN INC. RED BANK, NJ 07701

This paper concerns the theory and practice of vulcanization - the process of adding crosslinks to long-chain molecules. It consists of three parts:

• Theory of vulcanization

•Vulcanization of specific elastomers
• Influence of crosslink type and density on mechanical properties

Theory

A practical rubber product is developed by incorporating crosslinks which chemically tie together the independent elastomer chains. This process is generally referred to as vulcanization, and a better understanding can be developed by considering the following statements:

1. "Much of our understanding of polymer chemistry is based upon the very basic assumption that the reactivity of a given group is unaffected by the size of the molecule of which it forms a part."(1)

2. "The essential requirement for a substance to be rubbery is that it consist of long, flexible chain-like molecules. The molecules themselves must therefore have a 'backbone' of many noncollinear single valence bonds, about which rapid rotation is possible as a result of thermal agitation."(2) Fig. 1 illustrates the various degrees of mechanical freedom of an individual natural rubber molecule, represented by major torsional rotation and minor degrees of stretching and bending. Comparison with Fig. 2 makes it quite apparent that polymers having ring structures in their backbone cannot be rubberv.

3. "It is now well established that the stress in a deformed (elastomeric) network originates within the chains of the network."(3)

4. "According to the theory of rubber elasticity (Flory), the retractive force resisting

a deformation is proportional to the number of network - supporting chains per unit volume of elastomer. A supporting chain is a segment of polymer backbone between network junctures (crosslinks). An increase in the number of junctures gives us an increase in the number of supporting chains."(4)

In summary, the rubbery aspect of an elastomer is imparted by the individual long-chain molecules. The load-supporting capabilities of the rubbery network result from tying together these individual chains through chemical crosslinks.

Vulcanization of Specific Elastomers

Vulcanization, the process of crosslinking elastomers, occurs by a chemical process initiated through some form of energy input. It occurs between two statistically favorable reactive sites. Such sites are available through one or more of the following conditions:

• *Inherent.* Double bonds in diene-containing elastomers.

• *Specific.* Double bonds pendant to the polymer backbone from cure-site monomers (EPDM, etc.).

• *Chemically induced.* Reactive sites left by the abstraction of backbone hydrogen or halogen atoms.

The sites are coupled to each other by covalent bonding via one or more of the following mechanisms:

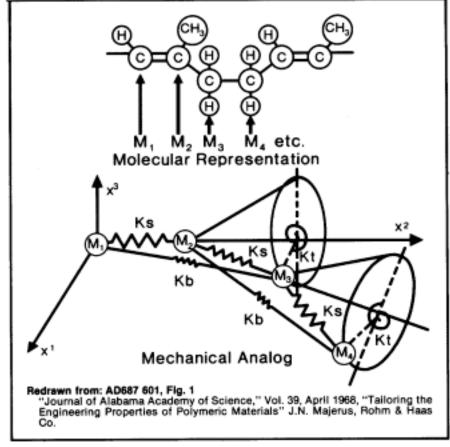


Fig. 1 — Polyisoplene segment.

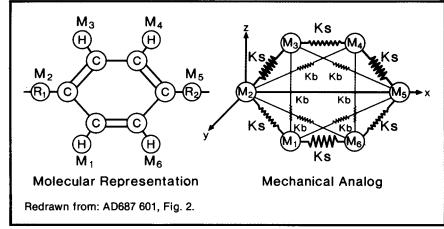


Fig. 2 — Aromatic Chain Element

• Carbon-carbon bonds through the backbone.

• Insertion of difunctional curatives such as sulfur between reactive sites.

• Insertion of di- and multifunctional monomers such as acrylates, phenolics, or triazines between reactive sites.

In practical vulcanization, the most widely used group of elastomers consists of those containing a diene site for crosslinking, i.e.;

- Natural rubber (NR) and Polyisoprene (IR),
- Butadiene rubber (BR),
- Styrene-butadiene rubber (SBR),
- Isobutene-isoprene rubber (Butyl, IIR), and

Nitrile-butadiene rubber (NBR), which are crosslinked by using sulfur as a vulcanizing agent. The basic ingredients for a sulfur cure are: Sulfur or sulfur donor (crosslinker), Zinc oxide and fatty acid (activator), Organic accelerator(s).

Sulfur. The original and still the most widely used curative, because of its versatility and cost, sulfur exists in the elemental state as an eight-membered ring (S_8). The sulfur ring opening mechanism, as discussed by Coran (5), involves either a free radical or an ionic mechanism. The ionic mechanism is probably more logical, and can be rationalized in terms of the generalized Lewis acid-base interactions discussed by Jensen (6).

Zinc Oxide. This has been an important ingredient since the early days of rubber compounding. Originally used as an extender to reduce cost, it was subsequently found to have a reinforcing effect, and was

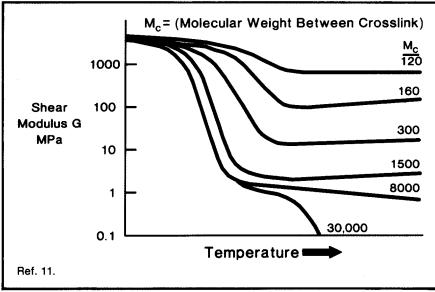


Fig. 3 — Shear Modulus + M_c vs Temperature

later found to reduce vulcanization time. Organic accelerators, which further reduce cure times, depend on zinc oxide to activate them. Zinc, as a metal, is classified as a d-transition element. As such, it is capable of developing relatively rare 5-coordinate complexes with fatty acid and organic accelerators. crosslinking In the of chlorine-containing compounds, it readily abstracts chlorine. The zinc oxide becomes zinc chloride, a very strong Lewis acid, and the reaction proceeds at an auto catalytic rate. Zinc oxide also is a very effective heat stabilizer in peroxide-cured elastomers. It serves no function in this crosslinking mechanism, however. The only adverse reaction of oxide zinc is in epichlorohydrin elastomers (e.g., Herclor, Hydrin). The formation of zinc chloride (strong Lewis acid) causes an acid-catalyzed backbone cleavage. The subsequent effect is a polymer rearrangement that occurs by a ketoenol tautomerization mechanism.

Fatty acids. Chemically, these are aliphatic carboxylic acids. The highly polar carboxyl group is very reactive through its ability to develop covalent and coordinate bonds and its H-bonding activity. The aliphatic hydrocarbon chain component is equally nonpolar and as such is highly soluble in nonpolar components.

Zinc oxide and fatty acid constitute the activator system, in which the zinc ion is made soluble by salt formation between the acid and oxide (7). Fatty acids have long hydrocarbon chains with carbonyl oxygen that probably coordinates with the zinc through ligand formation. The zinc complex thus formed is hydrophilic in the metal center and hydrophobic on the outside, the hydrophobic component being very soluble in the hydrocarbon (diene) component of the elastomer.

Organic Accelerator(s). These all contain nitrogen and can perform as electron donors or acceptors as noted by Jensen (6). The mechanisms are discussed in detail by Coran (8) and appear to proceed in the following steps:

(a) "The accelerator (A_c) reacts

with sulfur (S_x) to give monomeric polysulfides of the type A_c - S_x - A_c , where A_c , is the organic radical derived from the accelerator."

(b) "The polysulfides can interact with the rubber to give polymeric polysulfides of the type rubber- S_x - $A_{c,"}$

(c) "The rubber polysulfides then react, either directly or thru a reactive intermediate, to give crosslinks or rubber polysulfides of the type rubber- S_x -rubber."

Influence of Crosslink Type and Density

The five statements quoted above in the Theory section make it apparent that crosslinks create a profound effect on the mechanical properties of a vulcanized elastomer. The effect can be summarized by considering first the crosslink density, and then the individual crosslink type. Crosslink density or crosslink concentration of a network is described by Funke (9) in terms of:

Mean molecular weight (Mc):

Average mass of a polymer chain which connects two adjacent crosslinks.

Crosslink density: Moles of crosslinked basic units per weight unit of the crosslinked polymer.

Degree of crosslinking: Moles of crosslinked basic units per total moles of basic units.

Crosslinking index: Crosslinked basic units per primary (linear) macromolecules.

Mean Molecular Weight (Mc)

Considering the average molecular weight of the individual monomeric units (constitutional repeating unit or CRU) to be 70, different investigators have come up with varying values for an adequately crosslinked elastomer.

Nielsen, by plotting shear modulus versus temperature in Fig. 3, confirms Southern who relates tensile strength to Mc. The practical M_c value is typically between 8,000 to 10,000 (114-142 CRU's).

Crosslink Density Effects

Coran (14) illustrates the major effects of vulcanization by the idealization of Fig. 4.

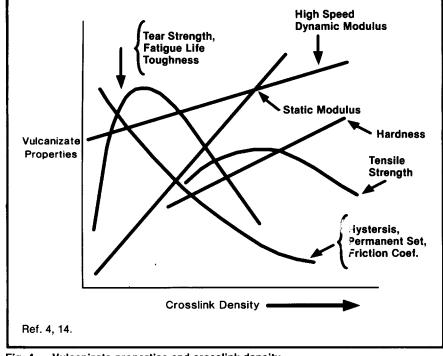


Fig. 4 — Vulcanizate properties and crosslink density.

He notes that "the static modulus increases with vulcanization to a greater extent than the dynamic modulus. The dynamic modulus is a composite of viscous and elastic responses, whereas the static modulus is a measure of the elastic component alone. Vulcanization, then, causes a shift from viscous or plastic behavior to elasticity." This is another way of putting the fourth statement in the Theory section above.

Fig. 4 is essentially a pictorial summary of a major part of this paper.

The effect of crosslink type or architecture was noted earlier. The covalent bond strengths of the various crosslinks, measured in kJ/mole, are listed in Table II. The carbon-carbon bond is created by a free-radical mechanism, which can be initiated by a peroxide vulcanizing agent or by high energy radiation. The sulfur crosslinks are developed as previously outlined. The monosulfidic crosslinks are created by using sulfur donors (thiuram disulfide or morpholine disulfide). The di- and polysulfidic crosslinks are created by varying sulfur-accelerator

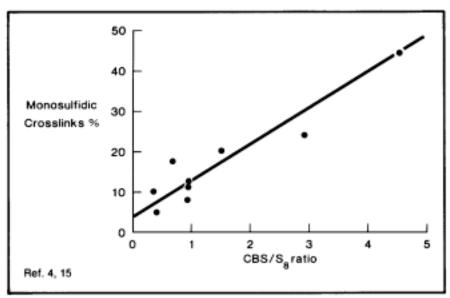



Fig. 5 — Accelerator/Sulfur Ratio and Crosslink Type.



Figs. 6-9 (clockwise, from top left): carbon carbon, monosulfidic, disulfidic and polysulfidic bonds.

ratios, as noted in Fig. 5 (15).

The ability of the crosslink to react to an imposed stress with the resulting strain is illustrated in Figs. 6 through 9. The results on crosslink type vs. crosslink mobility can be summarized as follows:

C-C crosslink limited rotation

C-S-C bond increased rotation

C-S-S-C bond increased rotation, limited linear motion.

 $C-S_x-C$ bond substantial rotation and linear motion.

The concept of the effects of crosslink mobility and crosslink density is given additional credibility in Fig. 10 (16). Natural Rubber, with a CRU molecular weight of 68, offers a model elastomer to study.

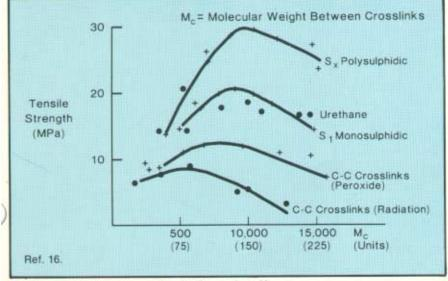


Fig. 10 - Natural Rubber - Tensile Strength vs M,.

The absolute uniformity of structure, i.e., 100% cis 1-4 addition, makes it suitable for studying crosslinking effects. Considering crosslinking effects on a physical basis, one might be safe in making general statements such as:

- (a) High molecular weight (M_c) of segments between crosslinks should allow a greater number of polymer chains to become load bearing under strain. This would result in higher apparent tensile strength.
- (b) Crosslink mobility (ability to realign under strain) should further enhance tensile strength. Fig. 10 (16) appears to confirm these two statements, as detailed

below: S_x polysulfidic. The curve shows

 S_x polysimilar. The curve shows maximum tensile strength with a crosslink of about one every 150 monomer units. This is half the density quoted by Mark (300) and a reasonable compromise between Loan and Winslow's value of 100 and Fisher's value of 200. S_1 monosulfidic. The curve shows about 30% lower tensile strength at a slightly lower crosslink density. This could be due to the minimal ability of the monosulfidic crosslink to distribute mechanical strain.

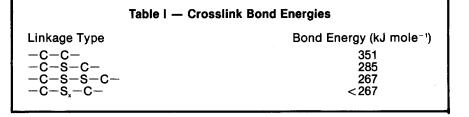
C-C crosslinks, peroxide initiated. The material has a tensile strength about 40% that of the S_x network. Again, this is probably due to the immobility of the carbon-carbon bond, as illustrated in Fig. 6 and 10.

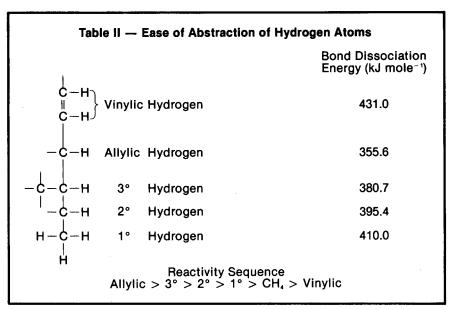
C-C crosslinks, radiation initiated. These create the higher crosslink density, lowest M_c and lowest tensile strength. High energy radiation affects polymer molecules indiscriminately, causing chain scission (breaking), crosslinking, or both. Such a network is very deficient in mechanical properties.

Urethane Polysulfidic crosslinks. crosslinks mature under relatively mild ageing conditions. In nitrile (NBR) and styrene-butadiene rubber (SBR), the comparatively low bond energies of the S_x bond, Table II cause them to reduce to diand monosulfidic crosslinks. The extra sulfur is available to create additional crosslinks, which raise the modulus of the compound. Natural rubber (NR) suffers a loss of crosslinks as indicated by an increase in zinc sulfide in the formulation. Work by Baker and coworkers led to the development of urethane crosslinking agents specifically for natural rubber. Baker (17) recently describes some important new developments utilizing a urethane-sulfur combination cure. This system overcomes the deficiencies of poor ageing and has no cure reversion problems. Fig. 10 illustrates a unique aspect of urethane crosslinks: they are not molecular weight (M_c) sensitive.

Conclusion

Vulcanization, with the subsequent formation of crosslinks, is a logical, well-defined process. By considering the crosslinks as mechanical junctures tying two polymer chains together, the effect of their number and their flexibility becomes quite apparent in a mechanical sense. As an example, a tire tread subject to a range of mechanical abuse would dictate the use of polysulfidic crosslinks at a minimum density (high M_c).





Seals, specifically O-rings, are under compression over a broad temperature range. Here service conditions would dictate thermally stable crosslinks (carbon-carbon, carbon-sulfur-carbon) at a high density (low M_c). Motor mounts would logically require a density somewhere between these two.

REFERENCES

(1) Loan, L.D., and F.H. Winslow, *Macromolecules: An Introduction to Polymer Science*, F.A. Bovey, F.H. Winslow, Eds., Academic Press, New York, 1979, Ch. 7, pp. 409-10.

(2) Gent, A.N., Science and Technology of Rubber, F.R. Eirich, Ed., Academic Press, New York, 1978, Ch. 1, p.2.

(3) Flory, P.J., *Structure and Properties of Polymeric Materials*, Stanford University, (January, 1977), NTIS ADA042 643.

(4) Coran, A.Y., "Science and Technology of Rubber," F.R. Eirich, Ed., Academic Press, New York, 1978, Ch. 7, p. 292.

(5) Ibid, p. 298.

(6) Jensen, W.B., "Lewis Acid-Base Interactions and Adhesion Theory," *Rubber Chemistry and Technololgy*, Vol. 55, 881-901 (1982).

(7) Ibid, p. 198.

(8) Ibid, p. 300.

(9) Funke, W., *Polymer Yearbook*, Hans-Georg Elias, R.A. Pethrick, Eds., Harwood Academic Publishers, New York, 1984, p. 102.

(10) Mark, H.F., "New Elastomers by Choice, Not Chance," *CHEMTECH*, April 1984, pp. 220-228.

(11) Nielsen, L.E., "Mechanical Properties of Polymers," ASTMD11.36, *Geothermal Seals Task Group*, Minneapolis, Minn., June 26, 1979

(12) Fisher, H.L., *Chemistry of Natural and Synthetic Rubbers*, Reinhold Publishing Co., New York, 1957, p. 27.

(13) Ref. 1, p. 414.

(14) Ref. 4, p. 292, Fig. 1, "The Effects of Vulcanization."

(15) Ref. 4, p. 310, Fig. 11, "Crosslink Type as a Function of Accelerator/ Sulfur Ratio."

(16) Southern, E., *Elastomers: Criteria for Engineering Design, C.* Hepburn, R.J.W. Reynolds, Eds., Elsevier Applied Science Publishers, London, 1979, Fig. 16.1, p. 287.

(17) Baker, C.S.L. "Latest Developments in the Urethane Crosslinking of Natural Rubber," Malaysian Rubber Producers' Research Association, Paper No. 1007, 1983.

Presented at the Twentieth Anniversary Meeting, Mexico City Rubber Group, Camino Real Hotel, Mexico City, Mexico, September 5-7, 1984.

ACKNOWLEDGEMENT

The author would like to thank A.Y. Coran, Monsanto Co., for his review and constructive comments, subsequently incorporated in this paper.

Printed in U.S.A.